

British Heart Foundation

# UK Factsheet

January 2024

Our vision is a world free from the fear of heart and circulatory diseases.

# Today in the UK

480

people will die from a heart or circulatory disease ... ... around

130 of them will be

younger 75

7.6m

people are living with a heart or circulatory disease

270

hospiṭal admissions will be due to a heart attack 190

people will die from coronary heart disease 13

babies will be diagnosed with a heart defect

|                       | Quick | Links |
|-----------------------|-------|-------|
| Heart and Circulatory | Onet  | Cord  |

| Heart and Circulatory Diseases | Cost                              | Coronary Heart<br>Disease | Heart Attack                      |
|--------------------------------|-----------------------------------|---------------------------|-----------------------------------|
| Atrial Fibrillation            | Heart Failure                     | Stroke                    | Out-of-Hospital<br>Cardiac Arrest |
| Congenital Heart<br>Disease    | Inherited (Genetic)<br>Conditions | Vascular<br>Dementia      | Risk<br>Factors                   |

# Heart and Circulatory Diseases (Cardiovascular Disease; CVD)

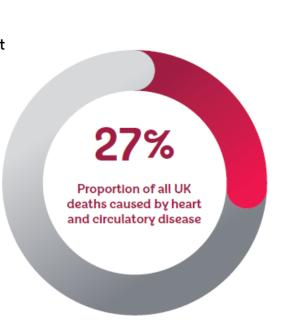
Heart and circulatory diseases is our umbrella term for all diseases of the heart and circulation. It includes everything from conditions that are inherited or that a person is born with, to those that develop later, such as coronary heart disease, atrial fibrillation, heart failure, stroke and vascular dementia.

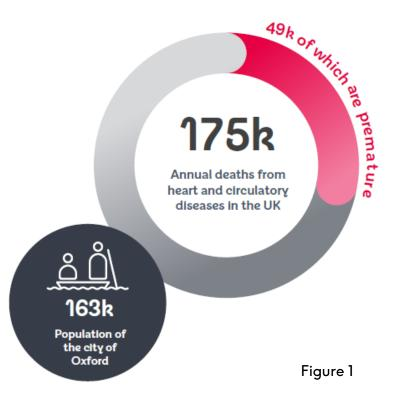
- There are around 7.6 million people living with heart and circulatory diseases in the UK an ageing and growing population and improved survival rates from heart and circulatory events could see these numbers rise still further.
- Around 4 million males and 3.6 million females are living with heart and circulatory diseases in the UK.
- We estimate that in the UK more than half of us will get a heart or circulatory condition in our lifetime.
- Around twice as many people are living with heart and circulatory diseases in the UK than with cancer and Alzheimer's disease combined.
- Heart and circulatory diseases cause around a quarter (27 per cent) of all deaths in the UK; that's more than 170,000 deaths a year, or 480 each day – one every three minutes.
- Around 49,000 people under the age of 75 in the UK die from heart and circulatory diseases each year.
- Since the BHF was established the annual number of deaths from heart and circulatory diseases in the UK has **fallen by nearly half**.
- In 1961, more than half of all deaths in the UK were attributed to heart and circulatory diseases (320,000 deaths).

#### Linked conditions

**Around 80 per cent** of people with heart and circulatory diseases have at least one other health condition







#### Deaths from and numbers living with heart and circulatory diseases (CVD)

| Nation            | No. of People Dying from CVD<br>(2022) | No. of People Under 75 Years Old Dying from CVD (2022) | Estimated Number of People Living with CVD (latest estimate) |
|-------------------|--|--|--|
| England           | 142,690                                | 39,164   | 6.4 million  |
| Scotland          | 18,077                                 | 5,354  | 700,000  |
| Wales             | 9,570                                  | 2,739  | 340,000  |
| Northern Ireland  | 4,079                                  | 1,131  | 225,000  |
| UK total (latest) | 174,884                                | 48,694   | 7.6 million +  |

Deaths - BHF analysis of latest official statistics (ONS/NISRA/NRS); UK total includes non-residents (ONS Nomis data); ICD-10 codes 100-99, F01, Q20-8, C38.0, P29, G45 Living with CVD estimates based on latest health surveys with CVD fieldwork and GP patient data.

#### Death Rates

Death rates take the age structure (demography) of local areas into account to reveal the real differences in statistics. This is very important when there are big variations in the age profile of communities across the UK.

- Since 1961 the UK's age-standardised death rate from heart and circulatory diseases (CVD) has declined by three quarters. Death rates have fallen more quickly than the actual number of deaths because people in this country are now living longer.
- The premature (under 75) CVD death rate for Glasgow, Scotland (136 per 100,000 people; 2019/21) is more than three times than that of Rutland in the East Midlands (37 per 100,000)
- Early deaths from heart and circulatory diseases (before the age of 75) are most common in the north of England, central Scotland and the south of Wales, and lowest in the south of England.

Death rates from heart and circulatory diseases (CVD), UK, 1969 to 2021

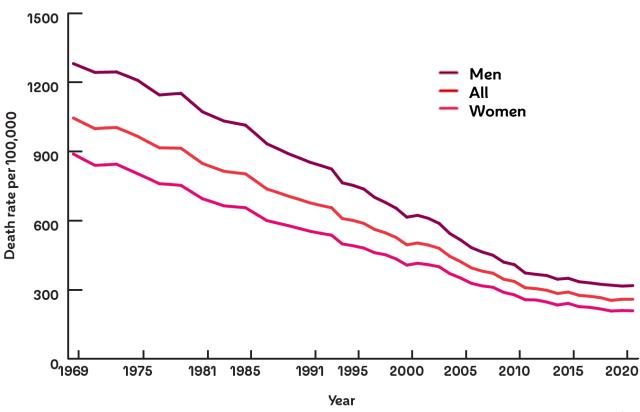


Figure 2

# Top five UK premature heart & circulatory disease (CVD) death rates 2019-21

| Local Authority     | Location           | Under 75 Death Rate<br>per 100,000 People | Under 75 Annual<br>Number of CVD Deaths |
|---------------------|--------------------|---|---|
| Glasgow City        | Scotland           | 136.4                                     | 631                                     |
| Manchester          | North West England | 127.3                                     | 381                                     |
| Blackpool           | North West England | 125.7                                     | 168                                     |
| Clackmannanshire    | Scotland           | 120.7                                     | 64                                      |
| West Dunbartonshire | Scotland           | 119.0                                     | 103                                     |

# The Cost of Heart and Circulatory Diseases

- Healthcare costs relating to heart and circulatory diseases are estimated at £10 billion each year.
- CVD's cost to the UK economy (including premature death, disability and informal costs) is estimated to be £25 billion each year.

The total annual healthcare cost of heart and circulatory diseases in the UK is around



For more information please visit:

➤ Regional and local statistics

# UK premature CVD death rate by local authority 2019-21



# Coronary Heart Disease (CHD; IHD; Ischaemic Heart Disease)

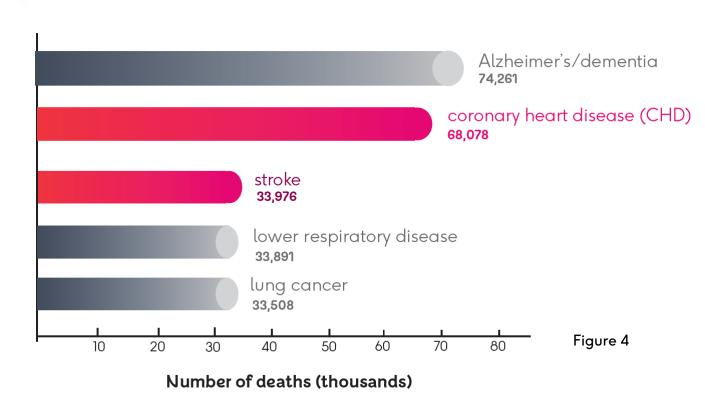
Coronary heart disease (CHD) is the most common type of heart and circulatory disease. It occurs when coronary arteries become narrowed by a build-up of atheroma, a fatty material within their walls. The pain or discomfort felt from such narrowing is called angina and if a blockage occurs it can cause a myocardial infarction (heart attack).

#### **Key Facts**

- CHD is the one of the UK's leading causes of death and the most common cause of premature death.
- It was also the leading cause of death worldwide in 2019.
- CHD is responsible for around 68,000 deaths in the UK each year, an average of 190 people each day, or one death around every eight minutes.
- In the UK, one in eight men and one in 14 women die from coronary heart disease.
- CHD kills more than twice as many women in the UK as breast cancer it even kills more women prematurely (before their 75<sup>th</sup> birthday).



#### Top Five Biggest Killers in the UK, 2022



For the leading causes of deaths worldwide, see our Global Factsheet

#### **Key Facts**

- Around 26,000 people under the age of 75 in the UK die from CHD each year.
- CHD death rates are highest in Scotland and the north of England.
- Since the BHF was established the annual number of CHD deaths in the UK has fallen by more than half.
- There are **2.3 million** people in the UK living with CHD around 1.5 million men and 830,000 women.

#### Linked conditions

 People with coronary heart disease, or who have had a heart attack, are twice as likely to have a stroke.



# UK premature CHD death rate by local authority 2019-21

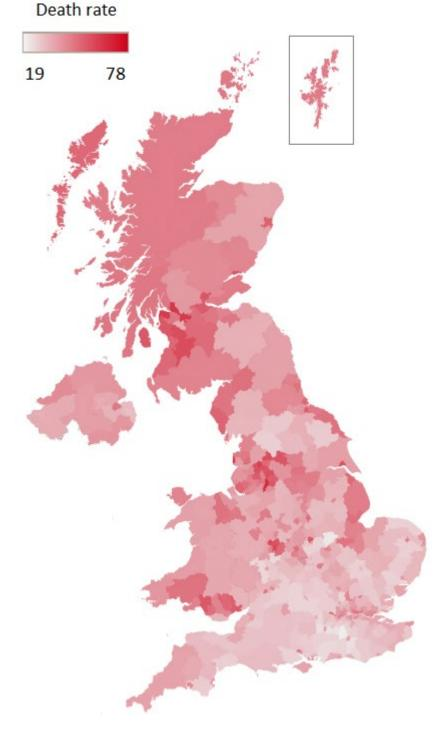


Figure 5

# Heart Attack (Myocardial Infarction, MI)

- In the UK around 100,000 hospital admissions each year are due to heart attacks; that's 290 admissions each day or **one every five minutes**.
- In the 1960s more than seven out of ten heart attacks in the UK were fatal. Today more than seven out of ten people survive.
- It is estimated that around 1.4 million people alive in the UK today have survived a heart attack – around one million men and 380,000 women.



7 out of 10

Survival rate for heart attacks in the UK today

For more info please visit:

- > Heart Attacks
- ➤ Atrial Fibrillation

# **Atrial Fibrillation (AF)**

Atrial fibrillation is one of the most common forms of abnormal heart rhythm (arrhythmia) and a major cause of stroke.

- More than 1.5 million people in the UK have been diagnosed with atrial fibrillation, but a significant number of them are not treated effectively.
- It is estimated that there are at least 270,000 people aged over 65 with undiagnosed (or silent) atrial fibrillation in the UK.

#### Linked conditions

- People with AF are five times more likely to have a stroke
- AF is a contributing factor to one in five strokes

#### **Heart Failure**

Heart failure occurs when the heart is not pumping blood around the body as well as it should, most commonly when the heart muscle has been damaged – for example, after a heart attack.

- In total it's estimated that over one million people in the UK have heart failure.
- There are around 200,000 new diagnoses of heart failure every year in the UK.
- Around 730,000 people in the UK are on their GP's heart failure register.
- Around 80 per cent of heart failure diagnoses in England are made in hospital, despite 40
  per cent of patients having symptoms that should have triggered an earlier assessment.




# Stroke (Cerebrovascular Disease; CBVD)

A stroke occurs when the blood supply to part of the brain is cut off, causing brain cells to become damaged. A transient ischaemic attack (TIA) is also known as a "mini stroke" and is caused by a temporary disruption in the blood supply to part of the brain.

- Stroke is one of the **biggest killers** in the UK, causing around **34,000 deaths** each year.
- There are more than 100,000 strokes in the UK each year. That's a stroke at least every five minutes.
- Around 1.4 million people living in the UK have survived a stroke or transient ischaemic attack (TIA).
- Around one in four strokes in the UK occur in people of working age.
- Stroke is the single biggest cause of severe disability in the UK.

#### Linked conditions

- People with heart failure are 2-3 times more likely to have a stroke.
- People with diabetes are twice as likely to have a stroke.



For more info please visit:

- > Heart Failure
- > Stroke

### Vascular Dementia

Vascular dementia happens when there's a problem with the blood supply to an area of your brain. The cells in the affected area of your brain don't get enough oxygen or nutrients and start to die. This leads to symptoms such as concentration problems and personality changes.

- Vascular dementia causes **around 14,000 deaths** each year in the UK numbers could be higher as it can be difficult to diagnose the different types of dementia.
- Vascular dementia is the second most common type of dementia, seen in up to one in five cases.
- Vascular dementia is estimated to affect at least 150,000 people in the UK.

#### Linked conditions

- People with a family history of coronary heart disease are **significantly more likely** to develop vascular dementia
- Vascular dementia accounts for **three quarters** of dementia cases in stroke survivors
- People with diabetes are 2-3 times more likely to develop vascular dementia

For more info please visit:

Vascular dementia



# Out-of-Hospital Cardiac Arrest (OHCA)

Cardiac arrest is a critical medical emergency, where the heart stops pumping blood around the body. Unless treated immediately, it leads to death within minutes.

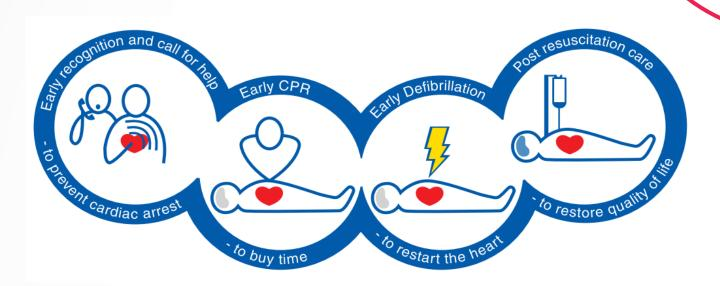
- There are more than 30,000 out-of-hospital cardiac arrests (OHCAs) in the UK each year.
- The overall survival rate in the UK is less than one in ten.
- Every minute without cardiopulmonary resuscitation (CPR) and defibrillation reduces the chance of survival by up to ten per cent.
- Early CPR and defibrillation can more than double the chances of survival.
- It's estimated that public-access defibrillators (PADs) are used in less than ten per cent of OHCAs.
- The Chain of Survival (below) is a sequence of steps that together maximise the chance of survival following cardiac arrest.



There are more than 30,000 out-of-hospital cardiac arrests in the UK each year

For more info please visit:

> Cardiac arrest



# Congenital Heart Disease

Congenital heart disease is a heart condition or defect that develops in the womb before a baby is born.

- Heart defects are diagnosed in at least 1 in 150 births that's an average of 13 babies each day in the UK with more diagnoses later in life. Estimates suggest as many as 1-2 per cent of the population may be affected.
- Heart defects are the most common congenital anomaly in babies born in the UK.
- Heart disease is the biggest cause of perinatal and infant mortality from congenital anomalies.
- Before the BHF existed, the majority of babies diagnosed with a severe heart defect in the UK did not survive to their first birthday. Today, thanks to research, more than **eight out of ten survive** to adulthood.

13 babies a day are diagnosed with a congenital heart defect in the UK

# Inherited (Genetic) Conditions

These are conditions which can be passed on through families, affect people of any age and may be life-threatening.

- An estimated 340,000 people in the UK have an inherited heart condition these include hypertrophic cardiomyopathy (HCM; 1 in 500 people), dilated cardiomyopathy (DCM) and arrhythmogenic right ventricular dysplasia/cardiomyopathy (ARVD/ARVC).
- There are other conditions which can affect the heart and circulatory system, with an unusually high risk of developing heart disease or dying suddenly at a young age, including familial hypercholesterolaemia (FH; 1 in 250, or 270,000 people).
- Every week in the UK at least 12 young people (aged under 35) die from an undiagnosed heart condition.
- Using high-intensity statins can reduce cholesterol levels by half. For many people with FH this will be reduced to a safe level, lowering their risk of death from heart disease.

For more info please visit:

- > Congenital heart disease
- Inherited heart conditions



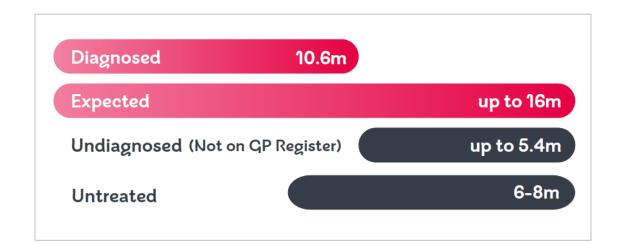
Around 620,000 people in the UK have a faulty gene that can cause an inherited heart-related condition

### **Risk Factors**

Many different risk factors increase your likelihood of developing heart and circulatory diseases (CVD).

# High Blood Pressure (Hypertension)

- High blood pressure is the leading modifiable risk factor for heart and circulatory disease in the UK
- An estimated 30 per cent of adults in the UK have high blood pressure that's around 16 million adults – at least half of them are not receiving effective treatment.
- At least 10.6 million people in the UK have been diagnosed with high blood pressure by their GP this means up to 5.4 million adults could be undiagnosed.
- In the UK, it's estimated that **6-8 million** people are living with undiagnosed or uncontrolled high blood pressure.



#### Linked conditions

 Around 50 per cent of heart attacks and strokes are associated with high blood pressure in the UK

For more info, visit:

➤ High BP

Around 30%
of adults have high blood pressure in the UK

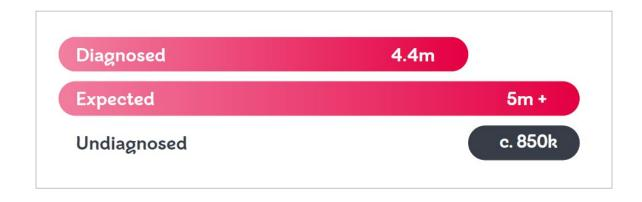
#### **Diabetes**

Diabetes is a condition in which blood sugar levels are elevated over a prolonged period of time. This results in damage to the inner lining of blood vessels. Consequently, diabetes is a significant risk factor for heart and circulatory diseases (CVD).

#### **Key Facts**

- Around 4.4 million adults in the UK have been diagnosed with diabetes.
- More than 5 million people have diabetes in the UK.
- It's estimated that around 850,000 people in the UK are likely to have undiagnosed type 2 diabetes.
- Around 90 per cent of those diagnosed are living with type 2 diabetes and 10 per cent have either type 1 or rarer types.

| Nation           | Adults diagnosed with diabetes |
|------------------|--------------------------------|
| England          | 3.8 million                    |
| Scotland         | 300,000 +                      |
| Wales            | 210,000 +                      |
| Northern Ireland | 110,000 +                      |
| UK               | 4.4 million                    |





In the UK one third of adults with diabetes die from a heart or circulatory disease

#### Linked conditions

- Adults with diabetes are **2-3 times** more likely to develop heart and circulatory diseases, and are **nearly twice as likely** to die from heart disease or stroke (as those without diabetes)
- In the UK, one third of adults with diabetes die from a heart or circulatory disease

For more info, visit our website:

Diabetes

# High Cholesterol

High blood cholesterol is a significant risk factor for developing heart and circulatory diseases.

- High LDL ("bad") cholesterol is associated with 1 in 4 heart and circulatory disease deaths in the UK
- It's estimated that close to half of adults in the UK are living with cholesterol levels above national guidelines total cholesterol (greater than 5mmol/L)
- People living with heart and circulatory diseases may have an even lower target cholesterol level
- At least 7-8 million adults in the UK are currently taking lipid-lowering drugs such as statins



#### Air Pollution

Poor air quality has a significant impact on heart and circulatory health.
 It's estimated that up to 11,000 heart and circulatory disease deaths in the UK are attributable to particulate matter pollution each year.

# **Smoking**

- At least 1 in 8 adults smoke cigarettes in the UK that's around 7 million adults.
- In the UK it's estimated that at least **80,000** deaths each year can be attributed to smoking-related causes.
- It's estimated that at least 15,000 deaths in the UK each year from heart and circulatory diseases can be attributed to smoking.



# Overweight/Obesity

- More than a quarter (26 per cent) of adults in the UK have obesity and in addition nearly two in five (38 per cent) have a body-mass index (BMI) defined as overweight.
- It's estimated that **30 per cent** of children in the UK have a BMI defined as overweight or obese.
- In the UK around 1 in 6 heart and circulatory disease deaths are associated with a high body-mass index.

#### Diet and Exercise

- Only **around a quarter** of adults consume the recommended minimum five portions of fruit and vegetables per day.
- Nearly a quarter of adults in the UK exceed national guidelines for weekly alcohol intake; no level of use is without risk.
- More than one in three (36 per cent) of adults in the UK do not achieve recommended levels of physical activity (150 minutes each week).

Being physically active can reduce the risk of developing heart and circulatory diseases by as much as 35 per cent

# Other Risk Factors

Other risk factors can significantly increase your risk of developing heart and circulatory diseases, including

- Impaired kidney function (renal failure)
- Old age
- Gender
- Family history
- Ethnicity





# **About the British Heart Foundation (BHF)**

One in four of us in the UK and one in three globally die from heart and circulatory diseases. That's why the British Heart Foundation funds world-leading research into their causes, prevention and treatment. Advances from our research have saved and improved millions of lives, but heart diseases, stroke, vascular dementia and their risk factors such as diabetes still cause heartbreak on every street. With the public's support, our funding will drive the new discoveries to end that heartbreak.

We are the biggest independent funder of heart and circulatory disease research in the UK.

Find out more at bhf.org.uk

### More BHF Health Statistics

Including exclusive content, local statistics and maps Visit our website

This factsheet is compiled by the British Heart Foundation. Last reviewed and updated January 2024.

Statistics are the latest available from the UK's health and statistical agencies.

Other factsheets - Global, England, Scotland, Wales, Northern Ireland and coronavirus.

For any queries, contact us and we will do our best to help - please mark for the attention of the Health Intelligence team.

bhf.org.uk/donate



# References

| STATISTIC  | REFERENCE   |
|--|---|
| HEART AND CIRCULATORY DISEASES (CARDIOV  | ASCULAR DISEASE; CVD)   |
| CVD deaths, u75/men/women - Figs 1 & 2: CVD deaths [ICD-10 codes 100-199, C38.0, F01, G45, P29, Q20-Q28] | BHF analysis of ONS Nomis (England & Wales), NRS (Scotland) and NISRA - 2022 mortality data   |
| Numbers living with CVD  | BHF estimate based on latest Quality & Outcomes Framework prevalence data; NHS England/Public Health Scotland/StatsWales/DH Northern Ireland and health surveys with CVD fieldwork; NHS England/Scottish Government/ StatsWales/ DH Northern Ireland  |
| CVD lifetime prevalence  | BHF (2020) UK estimate based on patient, health and population data (ONS, GBD, IQVIA and health surveys)  |
| Cancer and Alzheimer's combined prevalence (c.3.6m)  | [cancer c.3m] www.macmillan.org.uk/about-us/what-we-do/evidence/using-cancer-data/calculating-cancer-prevalence.html [Alzheimer's - 60-70% of all dementias = 600k] www.alzheimers.org.uk/about-us/news-and-media/facts-media   |
| CVD ASDRs (premature u75 death rates) Fig 3: UK death rates over time and by LA                          | BHF analysis of OHID (England) ONS Nomis (Wales), NRS (Scotland) and NISRA 2019-21 mortality data (NB local data ICD-10 100-99 only); 2019-21 map created in Tableau  |
| £26bn CVD economic cost ~ £10bn healthcare costs   | Shah (2023) The Societal Cost of Cardiovascular Disease in the United Kingdom, 2019/20 estimates (LSE dissertation; BHF placement)  |
| Linked conditions: 81% people with CVD have one other health condition                                   | Tran J, Norton R, Conrad N, Rahimian F, Canoy D, Nazarzadeh M, et al. Patterns and temporal trends of comorbidity among adult patients with incident cardiovascular disease in the UK between 2000 and 2014: A population-based cohort study. PLoS Med. 2018; 15(3):e1002513. https://doi.org/10.1371/journal.pmed.1002513 PMID: 29509757 |
| CORONARY HEART DISEASE (CHD; ISCHAEMIC H   | HEART DISEASE)  |
| CHD deaths, vs breast cancer, prem deaths, Fig 4   | BHF analysis of latest UK mortality statistics: ONS/NRS/NISRA (2022 data)   |
| #1 killer worldwide (2019)   | Global Burden of Disease and World Health Organization, 2019 mortality estimates  |
| CHD ASDRs (death rates) map (Fig 5)  | BHF analysis of OHID (England) ONS Nomis (Wales), NRS (Scotland) and NISRA 2019-21 mortality data; map created in Tableau   |
| 2.3m living with CHD   | BHF analysis of QOF/QAIF/GP prevalence data to 2022/23; NHS England/Public Health Scotland/StatsWales/DH Northern Ireland   |
| HEART ATTACK (MYOCARDIAL INFARCTION, MI  |   |
| hospital admissions  | UK hospital statistics; NHS England/Public Health Scotland/NHS Wales/DH Northern Ireland  |
| More than 7/10 people survive heart attack ~ 1960s estimate  | Myocardial infarction total case fatality rates - spatial analysis of linked hospitalisation and mortality data (England analysis) www.thelancet.com/journals/lanpub/article/PIIS2468-2667(22)00108-6/fulltext ~ Goldacre's 2003 paper on myocardial infarction (Oxon)  |
| 1.4m have survived MI  | BHF analysis of national health survey prevalence data and ONS population estimates   |
| ATRIAL FIBRILLATION (AF)   |   |
| 1.5m+ UK diagnosed with AF ~ not treated effectively ~ undiagnosed                                       | BHF analysis of QOF/QAIF/GP prevalence data to 2022/23; NHS England/Public Health Scotland/StatsWales/DH Northern Ireland – QOF achievement data (England/Northern Ireland only) – silent/undiagnosed UK 65+ est. Biobank data (Barbara Casadei BHF Live & Ticking pres)  |
| 5 times more likely to have a stroke   | Marini C, De Santis F, Sacco S, Contribution atrial fibrillation to incidence and outcome of ischemic stroke: results from a population-based study. www.ncbi.nlm.nih.gov/pubmed/15879330   |
| Associated with 1 in 5 strokes   | Sentinel Stroke National Audit Programme (SSNAP). England, Wales & Northern Ireland National clinical audit annual results portfolio 2022-23. www.strokeaudit.org/results/Clinical-audit/National-Results.aspx [select Annual]  |

| STATISTIC   | REFERENCE  |
|---|--|
| HEART FAILURE (HF)  |  |
| 730k diagnosed by GP  | BHF analysis of QOF/QAIF/GP prevalence data to 2022/23; NHS England/Public Health Scotland/StatsWales/DH Northern Ireland  |
| 200k diagnoses/year   | Conrad, N; Judge, A, Tran, J et al. Temporal trends and patterns in heart failure incidence The Lancet, 2018; 391, 10120 www.thelancet.com/journals/lancet/article/PIIS0140-6736(17)32520-5/   |
| 1m+ prevalence (includes undiagnosed)   | British Society of Heart Failure (BSH) correspondence/estimate (June 2023)   |
| 80% diagnoses in hospital   | Bottle et al (2018) Routes to diagnosis of heart failure (England). Heart. https://heart.bmj.com/content/104/7/600   |
| STROKE (CEREBROVASCULAR DISEASE, CBVD)  |  |
| UK stroke deaths  | BHF analysis of latest UK mortality statistics: ONS/NRS/NISRA (2022 data)  |
| 100k+ strokes/ year   | Stroke Association estimate for UK based on SSNAP audit data   |
| 1.4m UK stroke/TIA survivors  | BHF analysis of QOF/QAIF/GP prevalence data to 2022/23; NHS England/Public Health Scotland/StatsWales/DH Northern Ireland  |
| l in 4 at working age; #1 severe disability   | Stroke Association (2018) State of the nation: Stroke statistics [archive not available] — 2016 edition www.mynewsdesk.com/uk/stroke-association/documents/state-of-the-nation-stroke-statistics-54459   |
| Linked conditions: CHD or heart attack x2 stroke  | http://stroke.ahajournals.org/content/22/8/983   |
| Linked conditions: People with heart failure > stroke   | http://stroke.ahajournals.org/content/42/10/2977   |
| Linked conditions: People with diabetes are twice as likely to have a stroke as people without diabetes | www.ncbi.nlm.nih.gov/pmc/articles/PMC5298897/  |
| VASCULAR DEMENTIA   |  |
| UK deaths; underestimate/diagnoses  | BHF analysis of latest UK mortality statistics: ONS/NRS/NISRA (2022 data)  |
|   | Alzheimer's Society www.alzheimers.org.uk/about-dementia/types-dementia/diagnosis-vascular-dementia  |
| dementia types; up to 1 in 5 cases are vascular   | Alzheimer's Society www.alzheimers.org.uk/about-us/policy-and-influencing/what-we-think/demography   |
| 150k prevalence   | Alzheimer's Society www.alzheimers.org.uk/get-support/publications-and-factsheets/publications-vascular-dementia-diagnosis   |
| Linked conditions: family history   | [ heart attack] www.ahajournals.org/doi/full/10.1161/circulationaha.117.029127 [atherosclerosis] www.ncbi.nlm.nih.gov/pmc/articles/PMC2924456/   |
| Linked conditions: ¾ cases in stroke survivors  | www.ncbi.nlm.nih.gov/pmc/articles/PMC3235558/  |
| Linked conditions: with diabetes  | www.ncbi.nlm.nih.gov/pmc/articles/PMC2174783/  |
| OUT-OF-HOSPITAL CARDIAC ARREST (OHCA)   |  |
| 30k+ UK OHCAs/year; less than 10% survival  | NHS England (2023) Ambulance Quality Indicators (www.england.nhs.uk/statistics/statistical-work-areas/ambulance-quality-indicators/)   |
| NB all statistics are for resus attempts only (represents around 40% of OHCAs attended)                 | Scottish Government (2022) Out-of-Hospital Cardiac Arrest Report 2019/22 (www.scottishambulance.com/publications/Out-of-Hospital-Cardiac-Arrest-Annual-Report/)  |
| volumes and survival rates only routinely published for<br>England & Scotland                           | Wales: Welsh Government (2017) Out of Hospital Cardiac Arrest Plan (https://gov.wales/out-hospital-cardiac-arrest-plan) ~ also press release (2021) (https://gov.wales/lifesaving-programme-given-cash-boost-keep-going-welsh-government)            |
| 5   | DHNI (2014) Community Resuscitation Strategy Northern Ireland (www.health-ni.gov.uk/publications/community-resuscitation-strategy-and-reports)   |
| Every min & CPR more than doubles survival  | Resuscitation Council (2021) Resuscitation Guidelines 2021 www.resus.org.uk/library/2021-resuscitation-guidelines  |
| Public-Access Defibrillator use   | see also University of Warwick (2023), Out-of-Hospital Cardiac Arrest Outcomes Registry Epidemiology Report https://warwick.ac.uk/fac/sci/med/research/ctu/trials/ohcao/publications/epidemiologyreports/ and Scottish Government report; link above |

| STATISTIC   | REFERENCE  |
|---|--|
| CONGENITAL HEART DISEASE  |  |
| :150 babies diagnosed; ranking #1, mortality  | BHF UK estimates based on NHS England (2022) NCARDRS congenital anomaly statistics https://digital.nhs.uk/data-and-information/publications/statistical/ncardrs-congenital-anomaly-statistics-annual-data/ncardrs-congenital-anomaly-statistics-report-2020  |
| 1-2% prevalence   | various estimates including Hoffman & Kaplan, JACC –19 per 1,000 includes BAVs which will eventually need cardiologic care (www.sciencedirect.com/science/article/pii/S0735109702018867)   |
| survival comparison (pre-BHF/today)   | MacMahon BMJ (http://heart.bmj.com/content/heartjnl/15/2/121.full.pdf) and British Cardiac Society https://heart.bmj.com/content/88/suppl_1/i1   |
| INHERITED (GENETIC) CONDITIONS  |  |
| 340k inherited heart conditions; 620k UK with faulty gene   | BHF UK estimate derived from PHG Foundation, <i>Heart to Heart: inherited cardiovascular conditions services</i> (2009); updated to reflect revised prevalence estimates – see Wald et al (FH - 2016; below) and Tayal & Prasad (DCM - 2017) NB only one third of the burden of dilated cardiomyopathy (DCM) is estimated to be inherited – that proportion is included here |
| 1:250 with familial hypercholesterolaemia (FH)  | NB average recent prevalence estimate is 1:250 but our preferred reference reports 1:273 Wald et al, NEJM 2016 (www.nejm.org/doi/full/10.1056/NEJMoa1602777)   |
| 1:500 with hypertrophic cardiomyopathy (HCM)  | Priori et al, Task Force on Sudden Cardiac Death ESC (http://eurheartj.oxfordjournals.org/content/ehj/22/16/1374.full.pdf)   |
| sudden cardiac deaths under-35s   | Cardiac Risk in the Young (www.c-r-y.org.uk/statistics)  |
| RISK FACTORS  |  |
| High Blood Pressure   |  |
| High blood pressure (hypertension) estimate   | BHF analysis of UK surveys (NHS England/ Scottish Government/StatsWales/DH Northern Ireland) and ONS UK population estimates   |
| 0.6m diagnosed hypertension (in primary care/by GP)   | BHF analysis of QOF/QAIF/GP prevalence data to 2022/23; NHS England/Public Health Scotland/StatsWales/DH Northern Ireland  |
| High BP/CVD risk  | Vasan et al NEJM 2001 (www.ncbi.nlm.nih.gov/pubmed/11794147/)  |
| Linked conditions: Around 50% of heart attacks and strokes are associated with high blood pressure      | Global Burden of Disease (GBD) UK risk burden estimate 2019 (also #1 modifiable risk factor)   |
| Diabetes  |  |
| 4.4m adults diagnosed with diabetes   | BHF analysis of QOF/QAIF/GP prevalence data to 2022/23; NHS England/Public Health Scotland/StatsWales/DH Northern Ireland  |
| 5m+ estimated prevalence; 850k undiagnosed estimate   | Diabetes UK (2023) www.diabetes.org.uk/about_us/news/number-people-living-diabetes-uk-tops-5-million-first-time  |
| Linked conditions: Adults with diabetes are 2-3 times more  | www.ncbi.nlm.nih.gov/pubmed/20609967   |
| likely to develop CVD, and are nearly twice as likely to die from heart disease or stroke               | www.ncbi.nlm.nih.gov/pmc/articles/PMC2809299/  |
|   | www.thelancet.com/journals/lancet/article/PIIS0140-6736(10)60484-9/fulltext  |
|   | see also NDA link below for angina, MI and heart failure risk  |
| Linked conditions: In the UK, one third of adults with diabetes die from a heart or circulatory disease | National Diabetes Audit, Complications and Mortality, Report 2a, 2017-18 https://digital.nhs.uk/data-and-information/publications/statistical/national-diabetes-audit/report-2complications-and-mortality-2017-18  |

| STATISTIC  | REFERENCE   |
|--|---|
| High Cholesterol   |   |
| Raised cholesterol; statins  | BHF estimates - analysis of UK health surveys (Scottish Government, NHS England; not available for Wales/Northern Ireland)  |
| Mortality risk (LDL cholesterol)   | Global Burden of Disease, 2019 UK estimates   |
| Air Pollution  |   |
| 11k heart and circulatory disease deaths per year attributable to particulate matter pollution | WHO (2018) Global Health Observatory – air pollution deaths by country (2016 estimates) – https://apps.who.int/gho/data/node.main.BODAMBIENTAIRDTHS?lang=en NB GBD 2019 has a lower estimate for the UK   |
|  | $also \ {\tt COMEAP\ 2018: contributes\ to\ all\ mortality\ with\ equivalent\ impact=28-36k\ deaths\ \ https://www.gov.uk/government/collections/comeap-reports}$   |
| Other Risk Factors   |   |
| 80k/15k smoking deaths/CVD   | BHF UK estimates based on OHID Local Tobacco Profiles plus Scottish Government, NHS Wales & NI Direct sources   |
|  | NB Global Burden of Disease (GBD) 2019 has higher estimates for the UK – 120k attributable deaths including 29k from heart and circulatory diseases   |
| Mortality and high body-mass index (BMI)   | Global Burden of Disease (GBD) 2019 UK estimates  |
| Obesity, physical activity (PA), 5-a-day, alcohol, smoking prevalence                          | BHF analysis of UK health surveys (NHS England/Scottish Government/Welsh Government/DH Northern Ireland/NISRA)  |
|  | NB surveys since 2020 have been carried out with changed methodology because of the COVID-19 pandemic. Many series have been disrupted and data should not be directly compared with pre-pandemic figures. Please refer to original sources for more information. |
| Physical inactivity risk   | Office for Health Improvement & Disparities (OHID) Fingertips https://fingertips.phe.org.uk/profile/physical-activity   |
|  |   |

For any queries, contact us and we will do our best to help - please mark for the attention of the Health Intelligence team.